

OPERATION

Touch-Screen display for the ATM-Software control is easy to read thanks to smart phone technology and even easier to operate.

Compact program sequences are easy to compile and therefore enable automated program sequences.

An unlimited number of password-secured program sequences can be updated and backed-up via USB.



BRILLANT 2000

The industrial wet cut-off machine BRILLANT 2000 meets the highest of demands on space available and possibilities for cutting with its innovative concept for design, construction and operation. A water-cooled 30 kW main motor is integrated into the swing arm and the automatic horizontal table (X-axis) and cutting wheel movement (Y-axis) can reach up to 100 mm/sec. through highly dynamic axis drives in rapid-run.

With a totally new approach with the automatic cross-feed movement (Z-axis) through the swing arm, the cutting chamber is

ideally put to use. Parallel setting of the wheel guard during vertical cutting sequences increases the cutting capacity considerably. The large front and hinged door with safety lock enable access to the machine table with longitudinal and cross T-slots. The side door allows easy and convenient change of the cut-off wheel if Z-axis is set on the hard right position.

Recirculating cooling and automatic central lubrication systems are integrated into the robust welded steel construction body of



CONTROL

the machine.

A wide range of cutting procedures is at your disposal for the very best cutting results. Through the combination of this **unlimited range of positions**, series cuts or differing cut sequences can be made into reality. The cutting process is rightly supported by **controlled cut-off wheel revolutions** which can be held constant through an optional **wheel measurement facility**. **Control of the cutting speed** and a **soft start control** serve additionally for an economical cutting feed. Manual control commands in the X-/Z-/Y-axes are also possible using an industrial joystick. The operator console can be slid either to left or the right.

TYPES OF CUT

Travel and cutting wheel offer a wide-ranging repertoire of types of cut through different combinations. In addition to the linear diagonal cut, the layer and segment-cuts are recommended for gentle cuts.

The layer-cut is well-suited for cutting taller and longer objects as well as solid material.

The **segment-cut** is especially suitable for large objects and hard materials.

CUT OPTIMIZATION

In addition to the type of cut, variable pulse-cut feed can also be selected. Rhythmic pulsed feed ensures regular cooling and removal of cutting debris from the sample.

MULTI-POSITION PROCESS MPP

With the "Multi-Position-Process" (MPP) you can place multiple specimens on the table and cut them in one sequence.


The teach-in function enables a simple and user-friendly setting of various cutting positions.

REMOTE MAINTENANCE

Using your existing broadband Internet connection, ATM provides an online fault diagnosis and operator support.

LASER ALIGNMENT AID

With line laser you can display the scheduled cut on the sample. This helps to define the exact cutting position.



BASIC MODULE














BRILLANT 2000



- » automatic table (X-axis) and cutting wheel movement (Y-axis) can reach up to 100 mm/sec. through highly dynamic axis drive in rapid-run
- » automatic cross feed (Z-axis)
- » parallel setting of wheel guard during vertical cutting sequences increases cutting
- » large cutting chamber with large T-slot table
- » machine table made of stainless steel with longitudinal and cross T-slots
- » Multi-position process MPP allows positioning of different components on the table simultaneously and adding into an automatic cutting process
- » easy access to cutting chamber by large sliding and side door (with safety lock during wheel movement)
- » changing of cut-off wheel through side door
- » sliding door with large window made of scratchproof safety glass
- » Touch-Screen display with smart-phone technology and ATM-Software control
- » an unlimited number of password-secured program sequences can be stored and updated; file exchange and backup via USB
- » ATM online-diagnostics and user support available
- » smart phone optics for easy compilation of compact program sequences with position steps and cutting modes (travel-, cut-off-, diagonal-, layer- and segment cut)
- » through the combination of an arbitrary range of cutting positions, series cuts of differing cut-sequences can be made into reality
- » variable pulse-cut feed
- » economical cutting feed by control of the cutting speed and soft start control
- » variable speed
- » manual control of X-/Y-/Z-axis via an industrial joystick
- » incl. cutting wheel arbour with wear ring and optimum chamber illumination
- » automatic central lubrication (6 bar compressed air required)
- » water-cooled 30 kW-main motor integrated into the swivel arm
- » robust welded steel construction body of machine, powder-coated
- » Easy-nut for easy change of cut-off wheel
- » e-Lab-ready





EQUIPMENT

POWER SUPPLY

Equipment 1

nt 1 Equipment 2

400 V/50 Hz (3Ph/N/PE) 480 V/60 Hz (3Ph/PE)
Order No.: A3510000 Order No.: A3510002

WHEEL GUARD

Equipment 1

Cut-off wheel Ø 610 mm/24"

Order No.: A3510001

Equipment 2

Cut-off wheel Ø 813 mm/32"

on request

COOLING AND FILTER SYSTEMS

Equipment 1

Recirculation cooling unit


400 V/50 Hz (3Ph/PE) Order No.: A3510005

480 V/60 Hz (3Ph/PE) Order No: A3510006

Tank ~	220 ltr.
Pump ~	100 ltr./min
WxHxD	1006x528 x1253 mm

- » integrated, mobile
- » multi chamber filtration
- » exchangeable filter fleece, filter performance up to 90% (see consumables)





Equipment 2

Belt filter system 285

400 V/50 Hz (3Ph/PE) Order No.: A6501006

480 V/60 Hz (3Ph/PE)

Order No.: A6501007

Tank	285 ltr.
Filter capacity	100 ltr./min (refering emulsion)
Pump	100 ltr./min
Filter area	0.85 m^2
Filter fleece width	710 mm
WxHxD ~	929x790x1745 mm
Weight ~	120 kg

» incl. filter roll

Connection set 285

Order No.: Z6501007

» for belt filter system please order

connection set

OPTION

CENTRIFUGAL SEPARATOR



- » to remove coolant mist
- » Increases quality of illumination
- » exhauster power 425 or 500 m³/h, depends on power supply

400 V/50 Hz (3Ph/PE)

Order No.: A1831007

480 V/60 Hz (3Ph/PE)

Order No.: A1831009

ROTATING TOOL

on request

- » tool with vertical rotary feed, parallel to wheel
- » angle input via software control



LASER ALIGNMENT AID



OPTION

Order No.: A3510004

- » laser line to visualize the cutting line
- » laser class 1

SPECIFICATIONS

Cut-off wheel	1 Ø 610 mm/24" * 2 Ø 813 mm/32" **
Max. cutting capacity	Ø 225 mm*/Ø 295 mm**
Arbour size	Ø 32 + 40 mm
Vertical movement	450 mm

Horizontal movement	700 mm
Speed rate	0.001-50 mm/sec

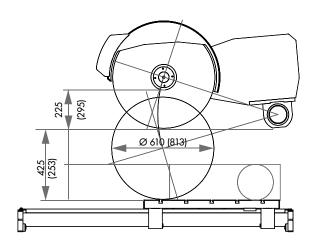
Z-axis automatic	700 mm
Precision	0.1 mm

Table WxD	1150 x 800 mm
T-slot	12 mm

Motor cut-off wheel	30 kW, S1-mode
Connected load	50 kVA
Variable speed	1000-2000 rpm* 1000-1500 rpm**
Power supply	1 400 V/50 Hz (3Ph/N/PE)
	2 480 V/60 Hz (3Ph/PE)

WxHxD ~	2200 x 2185 x 1860 mm
Weight ~	3500 kg (depends on equipment)

use with cut-off wheel $~^*$ Ø 610 mm or $~^{**}$ Ø 813 mm



Verfahrweg X-Achse 700

