



MANUAL VERTICAL MOVEMENT

Cutting force can be regulated precisely and with little effort by using the wheel spider. The wheel hight can be locked at each point of the wheel spider rotation.

MANUAL HORIZONTAL MOVEMENT

The manual horizontal movement allows cutting long parts longitudinally.

The universal wet abrasive cut off machine BRILLANT 255 with manual travel and fine dynamic cuting allows precise, soft touch cutting with 2 axes in arbitrary directions (Y/X axis) and can be equipped with a manual Z-axis for parallel serial cuts (option). Side openings allow cutting continuous long parts in the spacious cutting chamber of this solid and powder-coated aluminium construction.

BRILLANT 255

Complex geometric shaped samples can be fixed securely on the T-slot table using our reliable clamping systems.

The vibration reducing design of the cutting arm allows a low noise cutting process.

Our approved LED cutting chamber illumination is energy saving, damage resistant and guarantees optimum illumination of the cutting chamber.



MANUAL CROSS FEED

The Z-axis is integrated in the table, and a measured parallel slice can be set using the hand wheel with scale. The height of the cutting wheel does not need to be altered when setting the Z-axis dimension.

SAFETY

Integrated safety protection only allows the automatic doors to be opened when the cutting wheel has stopped rotating.

LASER ALIGNMENT

With line laser you can display the scheduled cut on the sample. This helps to define the exact cutting position.





BASIC MODULE

BRILLANT 255





Order No.: M1841001

- » manual horizontal movement with handle
- » manual, fine dynamic cut-off with lateral wheel spider
- » spacious cutting chamber with large T-slot table
- » openings on the left and right for continuous long parts
- » sliding door
- » current safety standard with door interlock (safety protection)
- » cutting wheel arbour with wear ring
- » optimum cutting chamber illumination with LED
- » solid aluminium construction, powder coated
- » Easy-nut for quick and easy exchange of cutting wheels

» optimum cuttir» solid aluminiu

EQUIPMENT

POWER SUPPLY

Equipment 1

Fixed speed 1950 rpm

400 V/50 Hz (3Ph/N/PE)

Order No.: A1841020

Equipment 2

Fixed speed 1950 rpm

480 V/60 Hz (3Ph/PE)

Order No.: A1841021

Equipment 3

Fixed speed 1950 rpm

220 V/60 Hz (3Ph/PE)

Order No.: A1841022

TISCHANTRIEB



Without Z-axis

Order No.: A1841023

» made of stainless steel

Equipment 2

Z-axis m manual (handle)

Order No.: A1841024

» made of stainless steel

Travel Z-xis 150 mm Precision 0.1 mm

WHEEL GUARD





Cut-off wheel Ø 350 mm/14"

Order No.: A1841009

Max. cutting capacity Ø 130 mm

Equipment 2

Cut-off wheel Ø 400 mm/16"

Order No.: A1841010

Max. cutting capacity Ø 150 mm

EQUIPMENT

COOLING AND FILTER SYSTEMS

Equipment 1

Recirculation cooling systems

400 V/50 Hz (3Ph/PE) Order No.: A1841011

480 V/60 Hz (3Ph/PE) Order No.: A1841012

220 V/60 Hz (3Ph/PE) Order No.: A1841013

Tank ∼	130 ltr.
Pump ~	100 ltr./min
WxHxD	755x663x921 mm

- » integrated
- » inlet sieve with filter bag (see consumables)



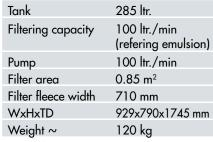


Belt filter system 285

400 V/50 Hz (3Ph/PE) Order No.: A6501000

480 V/60 Hz (3Ph/PE) Order No.: A6501002

220 V/60 Hz (3Ph/PE) Order No.: A6501001



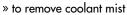
» incl. filter roll

Connection set 255/265

Order No.: Z6501003

» for belt filter system please order connection set

CENTRIFUGAL SEPARATOR





» exhauster power 425 or 500 m³/h depends on power supply

400 V/50 Hz (3Ph/PE) Order No.: A1841029

480 V/60 Hz (3Ph/PE)

Order No.: A1841030

220 V/60 Hz (3Ph/PE) Order No.: A1841031



LASER ALIGNMENT AID

Order No.: A1841032

» laser line to visualize the cutting line


» laser class 1











PULSED CLAMPING SYSTEM FOR BRILLANT 255/265

- » parallel, continuous serial cuts of 5–130 mm width
- » clamping and adjusting of sheet material up to 20 mm thickness in Z-direction
- » max. material width (cutting length) 300 mm with cut-off wheel \varnothing 350 mm

manual

Order No.: Z1841010 » for manual Z-xis

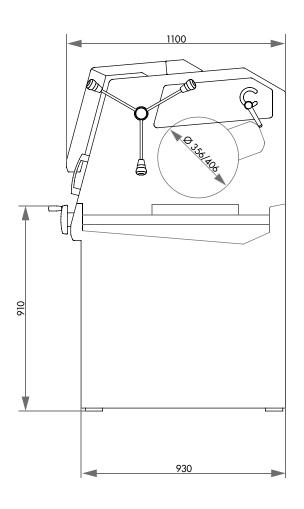
SPECIFICATIONS

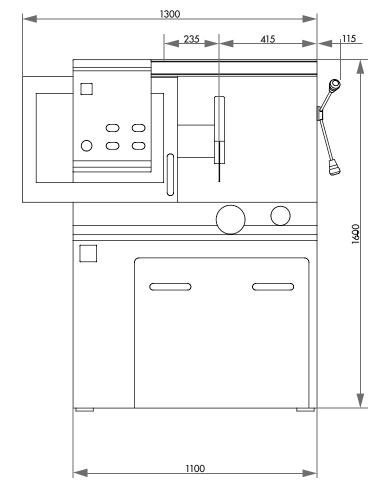
Max. cutting capacity	Ø 150 mm (depends on cut-off wheel)	
Cut-off wheel	1 Ø 356/15" mm 2 Ø 406/16" mm	
Arbour size Ø 32 mm		
Vertical movement	170 mm (depends on cut-off wheel)	

Horizontal movement	365 mm
Table WxD	1 550x375 mm (without Z-axis)
	2 420x375 mm (with Z-axis)
T-slot	12 mm

7 kW, S1-mode
12.5 kVA
fixed speed 1950 rpm
1 400 V/50 Hz (3Ph/N/PE)
2 480 V/60 Hz (3Ph/PE)
3 220 V/60 Hz (3Ph/PE)

WxHxD ~	1100x1600x930 mm
Weight ∼	450 kg (depends on equipment)





www.atm-m.com