Grinder and polisher

SAPHIR 250 M/ECO

SINGLE-DISC DESIGN

After removal of the splash protection ring, the working wheel is freely accessible.

The wheel is automatically arrested when placed on the new mounting system.

On lifting the wheel, all parts below are accessible for easy cleaning.



RINSING TAP

By pulling the flexible tube, the tap may be used for rinsing the entire working area and basin.



SAPHIR 250 M/ECO


The grinders and polishers of the SAPHIR 250 M and A series are characterized by high-quality, robust manufacture and modern design. Features like the new splash ring, open working area, water tap and slanted control panel ensure safe and convenient operation. The rotational direction of the working

M and A serieswheel is selected via a switch at the rear of the device.Ifacture andThe innovative mounting system for the working wheel (single discing, open workingdesign) allows for time-saving changing of the grinding andirre safe andpolishing media and cleaning.of the workingThe devices are available either as single or twin wheel grinder.

ERGONOMICALLY FORMED SPLASH RING

The ergonomically formed splash ring significantly reduces splashing. Due to the recessed grips it is possible to change grinding and polishing media with the ring still in place.

It can also be used as a hand rest during a longer preparation process.



COMBINATION WITH DOSING UNIT TOPAS

The dosing unit TOPAS has been adapted to the new design and is now even more user-friendly and robust. Four 500 ml glass bottles with screw caps hold 3 x suspension

and 1 x lubricant or oder 4 x Dia-Complete and can be filled via a separate lid.

They are easily removed for cleaning.

The dosing system TOPAS is available as version M for manual and version ECO for automatic devices.







TURN SWITCH & BOOST FUNCTION

The ON/OFF switch with illuminated status indication and the turn switch with scale and integrated boost button allow for intuitive operation of the manual devices. Once the speed is set, it is maintained throughout the complete grinding and polishing process. The boost function may be optionally activated and helps to spin-dry the grinding and polishing medium at 750 rpm for 3 seconds at the end of the preparation process.



SAPHIR 250 M2

Die SAPHIR 250 M2 is a manual twin wheel grinder and polisher for working wheels Ø 200/250 mm. The especially strong, speed controlled drive allows application for all working steps. The shock-resistant plastic basin, powder coated Aluminium housing and high standard of technology inside the unit lend the requisites for quiet and smooth running and optimum preparation results.

SAPHIR 250 M2

- » Twin wheel grinding- and polishing machine
- » Variable speed
- » Clockwise and anti-clockwise rotation
- » Spin cycle feature (cleaning Boost)
- » Easy, fast and tool-free change of working wheel
- » Easy cleaning/rinsing of bowl by lifting the working wheel
- » Aluminium case, powder coated
- » Impact-proof plastic bowl
- » Manual water solenoid
- » Basin rinsing tube
- » Incl. splash ring and cover
- » Start-Stop function with status indication
- » Combinable with manual dosing unit Topas M

200-240 V / 50/60 Hz (1Ph/N/PE)

Order No.: M5631010

100-120 V / 50/60 Hz (1Ph/N/PE) Order No.: M5631015

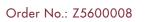


6



SAPHIR 250 M2

ACCESSORIES SETTLING TANK \bullet » inlet sieve and filter bag » 2-chamber-compartment, 45 ltr. for System lab cabinet mobile (insertion mechanism) refering height of System cabinet H 800 mm Order No.: A5810261 Order No.: A5800496 H 900 mm Order No.: A5810237 CONNECTION SET \bullet



1 drain tube	Ø 40 mm; 1.5 m
1 pressure tube	R ½″; 2 m



» Single-disc design

WORKING WHEELS SAPHIR 250

Ø 200 mm	(

Ø 250 mm

Order No.: Z5631001 Order No.: Z5631002



Ø 200 mm Ø 250 mm

Order	110	20001000
Order	No.:	Z5631004



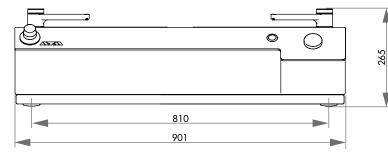
» see page 116/117

DOSING UNIT TOPAS M



SPECIFICATIONS

Working wheels	Ø 200/250 mm	Speed	30 - 600 U/min
Connected load	1.6 kVA	WxHxD ~	901 x 265 x 710 mm
Derrora	1 200-240 V / 50/60 Hz (1Ph/N/PE)	Maight	1 45 kg
Power supply	2 100-120 V / 50/60 Hz (1Ph/N/PE)	Weight	2 49 kg







6